

Budget Briefing: Judiciary

Robin R. Risko, Associate Director

January 2020

Briefing Topics

- o Funding Sources
- Appropriation Areas
- Major Budget Topics

Judicial Branch: Constitutional Mandate

"The judicial power of the state is vested exclusively in one court of justice which shall be divided into the supreme court, one court of appeals, one trial court of general jurisdiction known as the circuit court, one probate court, and courts of limited jurisdiction that the legislature may establish by two-thirds vote of the members elected to and serving in each house."

Article VI, Section 1

Constitution of the State of Michigan of 1963

Key Budget Terms

Fiscal Year: The state's fiscal year (FY) runs from October to September. FY 2019-20 is October 1, 2019 through September 30, 2020.

Appropriation: Authority to expend funds. An appropriation is not a mandate to spend. Constitutionally, state funds cannot be expended without an appropriation by the legislature.

Line Item: Specific appropriation amount in a budget bill which establishes spending authorization for a particular program or function.

Boilerplate: Specific language sections in a budget bill which direct, limit, or restrict line item expenditures, express legislative intent, and/or require reports.

Lapse: Appropriated amounts that are unspent or unobligated at the end of a fiscal year. Appropriations are automatically terminated at the end of a fiscal year unless designated as a multi-year work project under a statutory process. Lapsed funds are available for expenditure in the subsequent fiscal year.

Note: Unless otherwise indicated, historical budget figures in this presentation have <u>not</u> been adjusted for inflation.

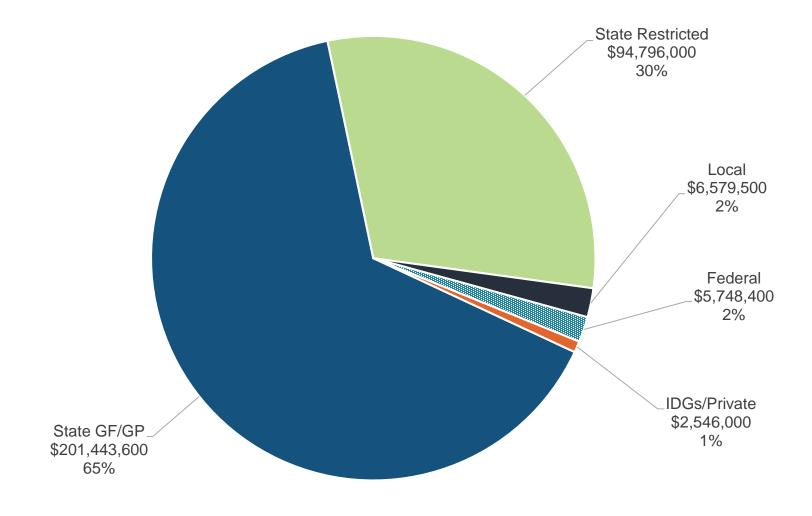
Funding Sources

FY 2019-20 Judiciary Budget

Fund Source	Funding	Description	
Gross Appropriations	\$311,113,500	Total spending authority from all revenue sources	
Interdepartmental Grants (IDG) Revenue	1,551,700	Funds received by one state department from another state department, usually for services provided	
Adjusted Gross Appropriations	\$309,561,800	Gross appropriations excluding IDGs; avoids double counting when adding appropriation amounts across budget areas	
Federal Revenue	5,748,400	Federal grant or matching revenue; generally dedicated to specific programs or purposes	
Local Revenue	6,579,500	Revenue received from local units of government for state services	
Private Revenue	994,300	Revenue from individuals and private entities, including payments for services, grants, and other contributions	
State Restricted Revenue	94,796,000	State revenue restricted by the State Constitution, state statute, or outside restriction that is available only for specified purposes; includes most fee revenue	
State General Fund/General Purpose (GF/GP) Revenue	\$201,443,600	Unrestricted revenue from taxes and other sources available to fund basic state programs and other purposes determined by the legislature	

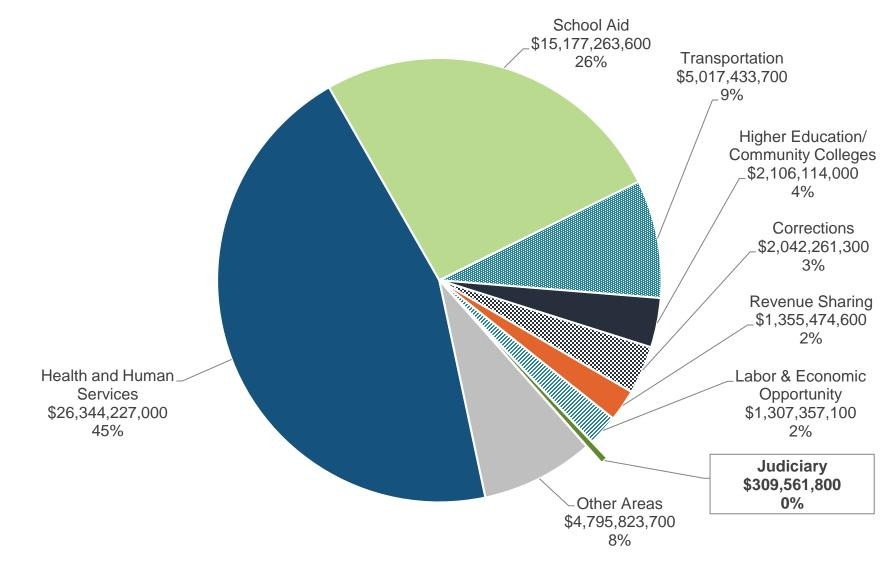
FY 2019-20 Fund Sources

The Judiciary budget is funded 95% with state general fund and state restricted funding.



Judiciary Share of Total State Budget

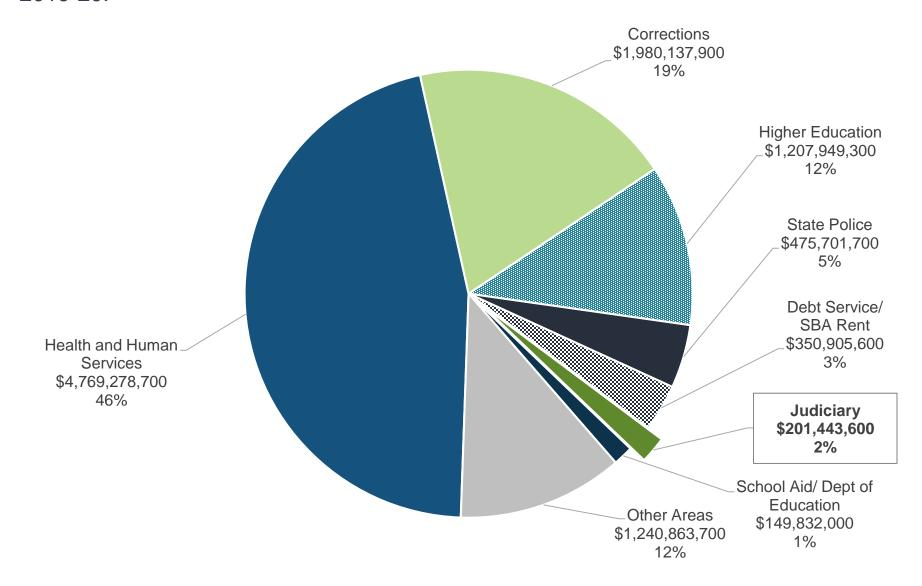
The Judiciary budget represents less than 1% of the \$58.5 billion state budget (adjusted gross) for FY 2019-20.



House Fiscal Agency 8 January 2020

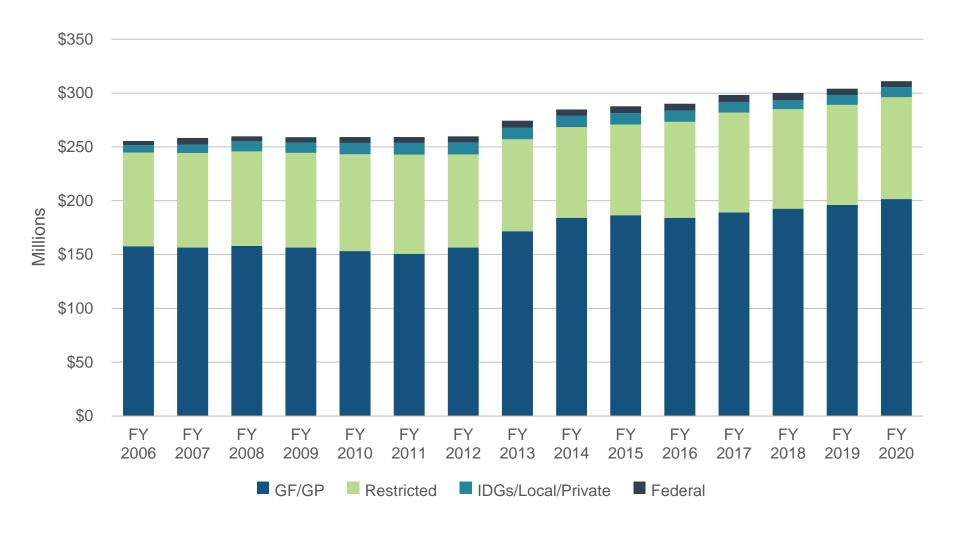
Judiciary Share of Total GF/GP Budget

The Judiciary budget represents **2**% of the **\$10.4 billion** state GF/GP budget for FY 2019-20.



Judiciary Funding History

Funding for Judiciary has grown by almost **22%** since FY 2005-06, primarily due to the expansion of problem-solving courts (i.e., drug treatment/DWI sobriety, mental health, and veterans courts) and other programs that offer alternatives to prison.



Appropriation Areas

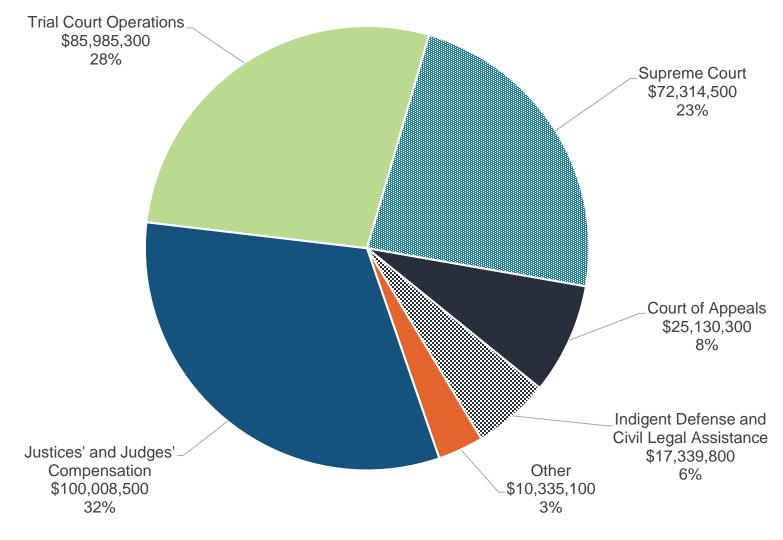
Judiciary Appropriation Areas

The Judiciary budget is allocated into the following major spending areas:

- Supreme Court
- Court of Appeals
- Trial Court Operations
- Justices' and Judges' Compensation
- Indigent Defense and Civil Legal Assistance
- Other (Judicial Agencies and Branchwide Appropriations)

FY 2019-20 Gross Appropriations

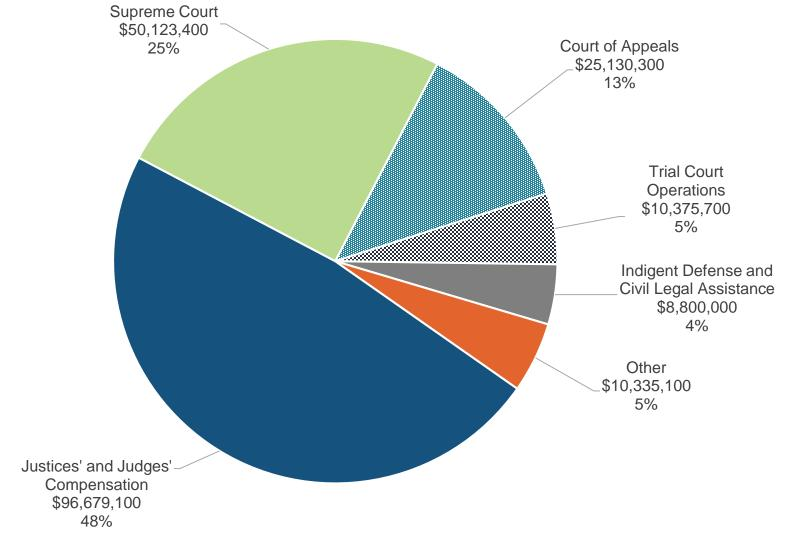
A little over **80%** of the **\$311.1 million** Judiciary budget supports justices' and judges' compensation, trial court operations, and the Supreme Court.



House Fiscal Agency 13 January 2020

FY 2019-20 GF/GP Appropriations

Almost **50%** of GF/GP funds, which total **\$201.4 million** in the Judiciary budget, support justices' and judges' compensation.



House Fiscal Agency 14 January 2020

Major Budget Topics

Judicial Salaries – Fiscal Year 2019-20

Supreme Court Justices' salaries are determined by the State Officers Compensation Commission, as required by the State Constitution. Other judicial salaries are set according to the Revised Judicature Act. The number of justices/judges and annual salary amounts listed below are as of January 1, 2020.

Court	# of Justices/ Judges	Annual Salary	Total Cost of Salaries Only
Supreme Court	7	\$164,610	\$1,152,270
Court of Appeals	25	\$163,909	\$4,097,725
Circuit Court	217	\$151,438	\$32,862,046
Probate Court	103	\$151,438	\$15,598,114
District Court	235	\$149,656	\$35,169,160

House Fiscal Agency 16 January 2020

Grant Programs to Assist Local Trial Courts

- \$119.7 million, or roughly 39%, of the Judiciary budget is appropriated for various grant programs and reimbursements to local units
- Primary among these is the Court Equity Fund Reimbursements program, \$60.8 million Gross, used to assist local trial courts with operational expenses
- Funding from the Court Equity Fund (\$50.4 million) is combined with GF/GP funding (\$10.4 million) and is distributed to counties quarterly under a statutory formula that recognizes circuit and probate court caseload activity and the number of judgeships allocated to each county

Grant Programs to Assist Local Trial Courts

Other major grant programs include:

Drug Treatment/DWI Sobriety Courts: \$12.0 million Gross

- Operate to reduce criminal activity and to rehabilitate offenders diagnosed with substance abuse disorders through a combination of therapeutic services and judicial supervision
- Offer an alternative to imprisonment for non-violent criminal offenders
- As of January 1, 2020, there were 135 drug treatment/DWI sobriety courts operating in the state (64 hybrid drug treatment/DWI sobriety courts, 31 DWI sobriety courts, 11 adult and 12 juvenile drug treatment courts, 8 family dependency courts, and 9 tribal drug treatment/DWI sobriety courts)

Mental Health Courts: \$5.6 million Gross

- Target offenders who have been diagnosed with serious mental illnesses, serious emotional disturbances, or developmental disabilities, and offer them opportunities to participate in court-based treatment programs to address their mental illnesses instead of sentencing them to lengthy jail or prison terms
- Include intense judicial oversight, treatment through local community mental health service providers, drug testing when appropriate, referrals to community services, enrollment in educational classes and certificate programs, transportation assistance, and assistance in obtaining employment
- As of January 1, 2020, there were 36 mental health courts operating in the state (30 adult and 6 juvenile courts)

Grant Programs to Assist Local Trial Courts

Veterans Courts: \$1.1 million Gross

- Were first established in 2012 to help address the particular needs of military veterans who become involved with the court system
- Use a hybrid integration of drug treatment court and mental health court principles
- Promote sobriety, recovery, and stability through a coordinated response that involves collaboration with the United States Department of Veterans Affairs
- Provide an alternative to incarceration
- As of January 1, 2020, there were 27 veterans treatment courts operating in the state

Swift and Sure Sanctions Program: \$3.6 million Gross

- Grants were first implemented in FY 2012; \$1.0 million was received from the Department of Corrections for a pilot program
- Funding was increased to \$6.0 million in FY 2013; funding was decreased to \$4.0 million in FY 2017, and decreased further, to \$3.6 million, in FY 2020
- Funding is used to provide a high-intensity supervision program, which provides close monitoring and swift sanctions in the event of probation violations; program focuses on high-risk, felony offenders
- As of January 1, 2020, there were 25 circuit courts receiving grant funding under the program

For more information about the Judiciary budget:

HFA Resources

http://www.house.mi.gov/hfa/Judiciary.asp

Contact Information

Robin R. Risko

Associate Director

rrisko@house.mi.gov

(517) 373-8080